



# The Village Painters' 2021 Board

#### **President**

Linda Christopher 734-718-3745 lindachristopher60@gmail.com

#### **Vice President**

#### Secretary

#### Treasurer

Kathy Fischer 734-429-5328 fischerk@umich.edu

#### **Newsletter Editor**

Linda Morgan 734-765-5735 morganlj@sbcglobal.net

#### **Membership**

Pat Butler 734-944-1918 patbutler9@gmail.com

# VILLAGE NEWS AND VIEWS

Volume 45 Issue 2

The Village Painters is an affiliated chapter of the National Society of Decorative Painters March/April 2022

Web page http://www.villagepainters.net

#### President's Corner

Good day Ladies,

I believe we have made it through Covid. We can only hope and pray. But I am very excited to be holding our next General Meeting in person at the Livonia Senior Center on Thursday April 7. We have an eggciting evening planned with the theme being "Easter". So, ladies, wear your Easter bonnets. We also have a special game and an eggciting Easter painting challenge with eggciting prizes. (Read all the details inside.)

There will also be many surfaces with patterns for you to choose to complete for the Spring Fling. Which is only ONE year away. We all know how time can fly.

Plans are under way for a spectacular Fall Event, Christmas Luncheon and upcoming Spring Fling. We still need a committee to head the August Picnic.

The positions for Secretary and Vice-President also need to be filled. Please consider and remember these positions really only require four meetings a year.

It really does take a Village.

Can't wait to see you all,

Linda



## 2022 Calendar of Events

All classes listed are ZOOM classes.

Apr 30, 10-2: Hibiscus design by Vincent Maiorana Taught by Rondi Bur

May 14, 10-2: Birds of a Feather by Paula DiGesare

Taught by Connie Vasilnek

Jun 8, 10-1: SDP Paint-in: Deb Mishima design

Taught by Michelle Handley

Jun 18, 10-2: Trilliums design by Judith Ribitch

Taught by Judith Ribitch

Aug 13, 10-2: Autumn design by Mary Wiseman

Taught by Nancy Silver

Sep 10, 10-2: Ornaments by Jane Allen

Taught by Jan Heins

Sept 28, 10-1: SDP Paint-in: Kathy Swigon design

Nov 12, 10-2: Cotton Candy Twinkles by Deb Mishima

Taught by Karen Capshaw

Taught by Kathy Ziemba

Nov 16, 10-1: SDP Paint-in: Rosemary West design

Taught by Nancy Silver

# General Meetings 2022

February 5, 10 am—2 pm ON ZOOM

April 7, June 2, August 4, Oct 6, At Livonia Senior Center 5—9 pm Dec Holiday Party - tba

Board meetings 6:30 pm by ZOOM

March 10, May 5, July 7, if necessary, September 1, and November 3



#### **Memory and Treasure Boxes**

Soon we will be delivering 30+ Memory boxes to Children's Hospital, and 30+ Memory boxes to Beaumont Botsford Hospital.

We usually deliver 30 Treasure boxes to the Shriner's Hospital, but so far we only have 9 painted boxes.

So thanks to everyone who has very generously painted boxes for these very worthy Community Service projects. We can't wait to see all of the creatively painted Memory and Treasure boxes you bring to the April meeting!

Cindy Mullens - Memory Boxes

Rondi Bur - Treasure Boxes



## **April General Meeting**

April 7, 5 to 9 pm Livonia Senior Center

Spring is in the air and Easter is not far behind, so that is the theme for the April General Meeting. Doesn't that sound EGG-CITING?

Since the rent has increased, we are going to try to contain ourselves in just the card room (the room with the square tables). We will all work together to set up any extra tables we need: library, show n' tell, Memory and Treasure Boxes, Boutique, education, and snacks.

We have an EGG-CITING agenda planned. After hopefully a short meeting, we will have a challenging team game. There will also be another challenge. Paint the "O" in your HOME sign like an Easter Egg. Bring it to the meeting and the members will vote for their favorite one. The winner with the most votes will win a prize. We will also discuss other options and ideas for other "O" replacement pieces. Bring your ideas, patterns, and/or pictures.

Michelle will have kits and surfaces for you to take home and paint for the Spring Fling Boutique. Things to remember to bring:

- 1. Show 'n Tell
- 2. Memory and Treasure Boxes
- 3. "O" painted like an Easter Egg, and ideas for other O replacements
- 4. Class registrations
- 5. Your own beverage and a snack to pass



## March Birthdays

11 Barb Derby13 Jean Trimpe14 Louise Hastings

## April Birthdays

21 Cathy McClendon 26 Sue Vella 29 Sally Thirjung

## Spring Fling Boutique updates....

Thanks to all those who participated in the Zoom paint in on Feb 26. I am hoping we can plan another, perhaps in person, in the future. Would anyone consider hosting a small gathering? Keep me updated. We can certainly do another Zoom paint in as well.

Diane Stiller collected many items (unpainted) and patterns for potential use as boutique sale items from Linda Christopher.. We are attempting to match some of them together. These would be available at the next VP general meeting. Please look at them and consider completing items for sale! I am still unable to store Boutique items; please do not bring them yet! I will keep you posted on storage.

A follow up to the Zoom Paint-In image transfer demo:

I let the image I pasted onto the last coaster sit untouched for a week(forgot about it). The paper did come off much easier and the ink transferred quite well. Maybe that is the key to success. Or perhaps a laser printer. I also tried a transfer onto a slate coaster(unsealed surface) No luck there at all. The instructions are free on Tracy Moreau's website if anyone is interested. I also found two websites that discuss this technique:

- 1. Empressofdirt.net "How to transfer images to wood glass fabric metal. (found on pinterest)
- 2. thegraphicsfairy.com



# Thank you for 50 wonderful years!

# We're retiring!



#### Fall Retreat Update -

Mark your calendar for Sept 23, 24, 25, 2022.

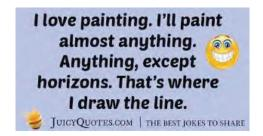
Registration will be available at the April meeting.

#### **Spring Fling Update -**

Still working on securing a location.

Will update as soon as we know.

- Paula



#### Education – Diane Stiller

#### Coming up next on zoom

**April 30:** Rondi Bur will be teaching the Yellow Hibiscus watercolor pattern by Vincent Maiorana. The registration deadline is April 16.

**May 14:** Connie Vasilnek will teach Paulette DiGesare's Birds of a Feather pattern. The deadline to register is April 30.

**June 8**: Another SDP Paint-In featuring a bunny pattern by Deb Mishima. Michelle Handley will teach it and there is no charge to members.

June 18: Judy Ribitch will teach her Trilliums pattern. June 4 is the deadline to register.

Please register early and don't miss out on these classes and an opportunity to visit with friends. I am not planning to print out the registration forms and have them available at the general meetings to save on paper and ink. However, I will email them to all of the members before each meeting so that you can have them filled out beforehand. So look for an email from me just before the April 7 general meeting. You can also find the registration forms in the newsletter and on our website.

# Scrapbook Memories February Zoom General Meeting: Valentine's and St. Pat's Theme



# Themed Drawing Game: Without looking, draw a heart, a leprechaun hat, and arms holding a shamrock



#### **Show & Tell**



Diane Stiller (color pencil)



Karen Capshaw







Linda Morgan







Sam Farah



Margaret Molenda (color pencil)









Michelle Handley (fish patterns by Marlene Kreutz) We missed showing one of the Santa patterns (Jillybean) she used for the Xmas plates.







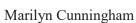




Connie Vasilnek (pedestal surfaces from DePalmas' Custom Woodcrafts)

Eileen Carroll







Paula Atkinson



Kathy Ziemba (paver & quikwood)





Pat Butler (color pencil)

# HOME Project for 2022





Cathy McClendon

(The ends of the ribbon were hot glued so the ribbon can be easily slipped off. So clever!)

#### Spring Fling Boutique Paint-In on February 26

Thank you to the following members for participating in our first Spring Fling boutique paint-in this year: Kathy Ziemba, Louise Brown, Catherine McClendon, Dawn Billiau, Rondi Bur, Karen Capshaw, Cathy Uhring, Eileen Carroll, Sam Farah, Jackie Wright, Nancy Silver, Michelle Handley, and Diane Stiller.

Members could paint either the pattern that Michelle taught or one of their choice.









Michelle Handley

Karen Capshaw (tote)

Sam Farah









Rondi Bur

Jackie Wright (hand mirror)

Eileen Carroll



Kathy Ziemba (shelf sitters)

Can you tell which petals were painted using acrylics and which were painted using watercolors?



All the petals look the same!

You can use acrylic paint to create gorgeous watercolor-style paintings.

Learn this technique taught by Louise Jackson, MDA.

LouiseJacksonPaintingClasses.com



Acrylic Pink Rose



Acrylic Iris

Learn to paint from the comfort of your home.

Louise Jackson's online painting classes give you the opportunity to paint using acrylics or watercolors.

You can purchase individual video lessons or become an annual member to have access to every video in the library.








With every video lesson you'll get: unlimited access to a full-length video full color picture, written instructions, pattern, & color swatch plus a bonus complimentary epacket for a second painting

Save 25% Use Coupon Code CDA25



Check out the FREE Tutorials available too:

How to Paint Waterdrops How to Paint Leaves How To Use Masking Fluid How to Blend Paints and more!



# MEMORY AND TREASURE BOXES

painted by our members and brought to the Holiday Party





























# The Village Painters FREE Zoom Classes for Members Only SDP Paint-Ins for 2022; Wednesday's from 10:00 am – 1:00 pm



March 9. Pattern by Judy Westegaard-Jenkins

Taught by Connie Vasilnek



June 8. Patten by Deb Mishima

Taught by Michelle Handley



September 28: Patten by Kathy Swigon
Taught by Kathy Ziemba



November 16: Pattern by Rosemary West

Taught by Nancy Silver

Contact Diane Stiller (313) 720-1836 or dianestiller@sbcglobal.net if you have questions or cannot attend.

#### SDP Paint-Ins for 2022; Wednesday's from 10:00 am - 1:00 pm

Place a check mark next to the date of the class that you are interested in & email to dianestiller@sbcglobal.net

Name	March 9 June 8
Phone #	September 28 November 16
Email	

### The Village Painters Zoom Class Rondi Bur: Yellow Hibiscus pattern by Vincent Maiorana Saturday, April 30, 2022, 10:00 am – 2:00 pm



Cost: Member \$15; may use up to \$15 in pence Non-Member \$25

Deadline: April 16, 2022. Please remember that all fees are non-refundable. Contact Diane Stiller (313) 720-1836 or <u>dianestiller@sbcglobal.net</u> if you have questions or cannot attend.

Rondi Bur on Saturday, April 30, 2022						
Name			Total enclosed: \$15 Member; \$25 Non Member			
					Phone #	
			Check Amount	Check #		
Email			Cash			
			Pence	(Limit is 15)		
Address						
City	State	Zip				

Make check payable to: The Village Painters

# The Village Painters Zoom Class Connie Vasilnek: Birds of a Feather pattern by Paulette DiGesare Saturday, May 14, 2022, 10:00 am – 2:00 pm



Cost: Member \$21; may use up to \$15 in pence Non-Member \$31

This box can be purchased at DePalma's Custom Woodcraft. Each side measures 4" x 6".

Deadline: April 30, 2022. Please remember that all fees are non-refundable. Contact Diane Stiller (313) 720-1836 or <a href="mailto:dianestiller@sbcglobal.net">dianestiller@sbcglobal.net</a> if you have questions or cannot attend.

#### 

Make check payable to: The Village Painters

### The Village Painters Zoom Class Judy Ribitch: Trilliums Saturday, June 18, 2022, 10:00 am – 2:00 pm



Cost: Member \$20; may use up to \$15 in pence Non-Member \$30


Deadline: June 4, 2022. Please remember that all fees are non-refundable.

Contact Diane Stiller (313) 720-1836 or dianestiller@sbcglobal.net if you have questions or cannot attend.

#### 

Make check payable to: The Village Painters

### The Village Painters Zoom Class Nancy Silver: Autumn pattern by Mary Wiseman Saturday, August 13, 2022, 10:00 am – 2:00 pm



Cost: Member \$20; may use up to \$15 in pence Non-Member \$30

Deadline: July 30, 2022. Please remember that all fees are non-refundable. Contact Diane Stiller (313) 720-1836 or dianestiller@sbcglobal.net if you have questions or cannot attend.

Name			Total enclosed: \$20 Member; \$30 Non Member	
Phone #			C1 1. A	C11- #
D 11			Check Amount	Check #
Email			Cash	
			Pence	(Limit is 15)
Address				
City	State	Zip		

Make check payable to: The Village Painters

## The Village Painters Zoom Class Jan Heins Ornaments pattern by Jane Allen Saturday, September 10, 2022, 10:00 am – 2:00 pm





Check Amount Check #

(Limit is 15)

Cash

Pence

In addition a Bonus pattern of a Christmas Tree will be included so that purchasing the 3 hand-shaped cutters will be worth it. We will start it in class and you can finish it at your leisure.

Cost: Member \$22; may use up to \$15 in pence Non-Member \$32

Quikwood (2 oz) and the set of 3 hand-shaped cutters can be ordered at janeallencreates.com under Products/Sculpting Supplies

Deadline: August 27, 2022. Please remember that all fees are non-refundable.

Contact Diane Stiller (313) 720-1836 or dianestiller@sbcglobal.net if you have questions or cannot attend.

# Name \_\_\_\_\_\_ Total enclosed: \$22 Member; \$32 Non Member

Phone # \_\_\_\_\_

Email

Address

City \_\_\_\_\_ Zip \_\_\_\_

Make check payable to: The Village Painters

# The Village Painters Zoom Class Karen Capshaw Cotton Candy Twinkles pattern by Deb Mishima Saturday, November 12, 2022, 10:00 am – 2:00 pm



Cost: Member \$20; may use up to \$15 in pence Non-Member \$30

Deadline: October 29, 2022. Please remember that all fees are non-refundable. Contact Diane Stiller (313) 720-1836 or <a href="mailto:dianestiller@sbcglobal.net">dianestiller@sbcglobal.net</a> if you have questions or cannot attend.

#### 

Make check payable to: The Village Painters